A Situational Analysis for Surgical Care Capacity in Vanuatu

Presenter: Margaret T Lehi


Co Authors: M Lim, R Qin, K Park, B Leodoro, E Mcleod,

N Tari, L Boe, P Temakon, R Vagaha,

VANUATU 4TH HEALTH RESEARCH SYMPOSIUM PORT VILA, VANUATU 12-13 OCTOBER 2023



INTRODUCTION





- Worldwide: 5 billion people lack access to safe, timely and affordable surgical care. 9/10 live in LMIC.
- 2015: Lancet Commission on Global Surgery (LcoGS)
- 2019: Pacific Health Ministers at their 13th meeting pushed this agenda as a critical component of Universal Health Coverage (UHC), Pacific Health Island Vision
- Development of National Surgical Obstetrics and Anaesthesia Plan (NSOAP)
- 2021: Executive level Endorsement of the NSOAP plan at the Ministry of Health, Vanuatu


Results of Global Surgical Indicators in Vanuatu

Indicator	Target 2030	Results
1. Access to timely essential surgery	A minimum of 80% of the population can access a hospital that can perform the Bellwether procedures (Caesarean sections, laparotomy and open fracture management) within 2 hours	44%
2. Specialist Surgical Workforce density	At least 20 surgical, anesthesia and obstetrics specialists per 100,000 people	3.2/100,000
3. Surgical Volume	A minimum of 5,000 procedures per 100,000 population being performed in an operating theatre	1,277/100,000
4. Perioperative Mortality	100% of countries are tracking this indicator and have set a national target	0.28%

Aims & Objectives

 To assess the capacity to provide essential, surgical, obstetric and anesthesia care in Vanuatu

 To understand the key barriers, challenges and solutions for surgical system strengthening perceived by relevant stakeholders.

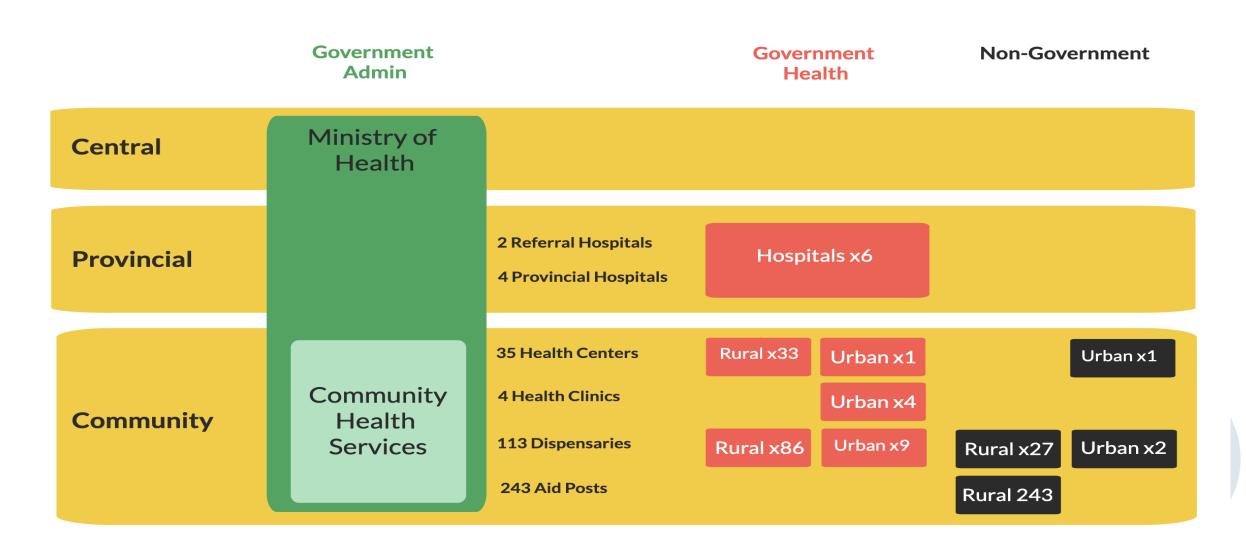




Methods

- Cross sectional observational study
- Mixed study (qualitative and quantitative component)
- Data Collection
- Data Analysis
- Ethical Consideration granted from the MoH

Health System Structure



RESULTS & DISCUSSION

INFRASTRUCTURE & ACCESS

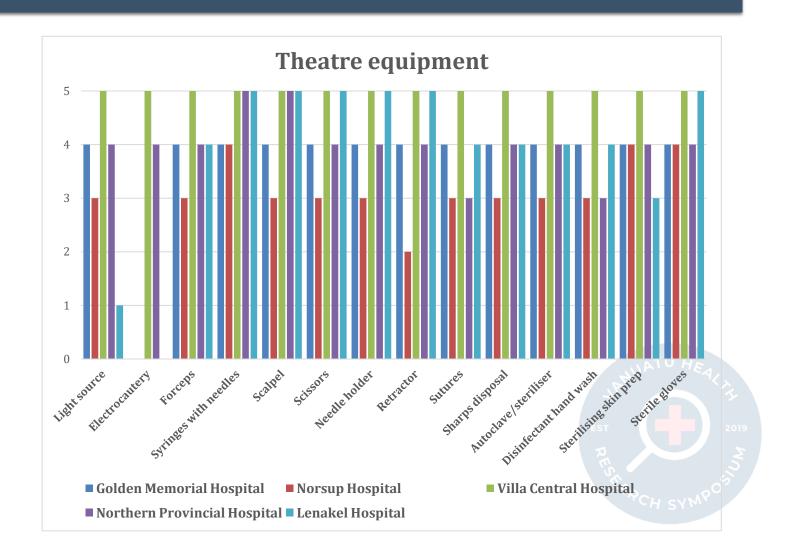
General	Vila Central Hospital	Northern Provincial Hospital	Lenakel Hospital	Golden Memo Hospital	orial Norsup Hospital
Catchment population	50,000	13,000	40,000	10,000	31,500
Annual admissions	6700	4,105	2152	400	790
Annual outpatients	24,500	10,301	19,200	2500- 3000	7960
Beds	163	80	37	28	50
Surgical beds	31	24	17	?	4
ORs	2	3	1	1	2
PACU beds	3	2	0	0	0
ICUs	2	1	0	0	0
ICU ventilators	1	1	0	0	0
Anaesthesia machines	2	2	0	0	1
Pulse oximeter	5	2	1	1	1

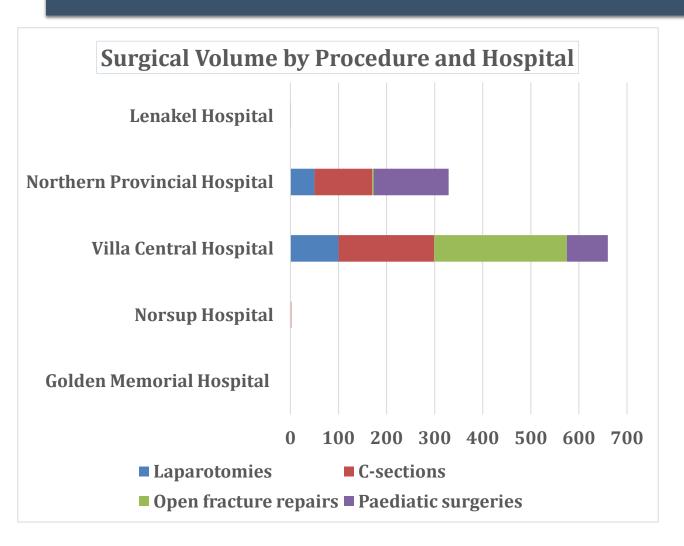
Hospital	Vila Central Hospital	Northern Provincial Hospital	Lenakel Hospital	Golden Memorial Hospital	Norsup Hospital
Facility Type	Tertiary Hospital	Tertiary	Provincial / Secondary	District Hospital/ Rural	Rural Hospital
Catchment population	>50,000	13000	>4000	10,000	31,500
Referrals per month	<10	29	30	30	50-70
2hr access	<mark>76-99%</mark>	<mark>51-75%</mark>	<mark>26-50%</mark>	<mark>26-50%</mark>	<mark>1-25%</mark>

Telemedicine

Facility Upgrade and Expansion

Equipment





- 2 Referral hospitals containing 4 functional theatres
- Surgical volume 863/100,000 population
- Significant proportion do not lie within the 2 hour access to any health facility providing at least 3 bellwether procedures.



RESULTS & DISCUSSION

Workforce

- SAO specialist Density 5.35/100,000 population
- Training
- Retention
- Allocation of Clinical Responsibilities
- Leadership



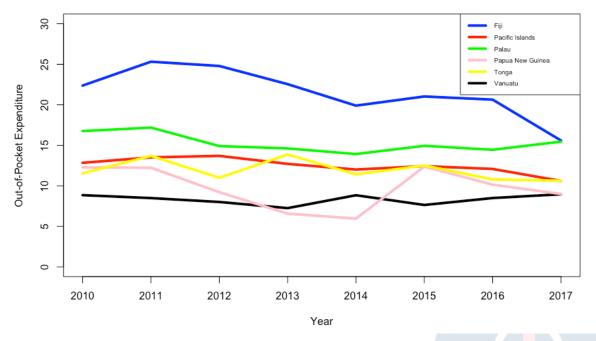
MONITORING AND EVALUATION

Hospital	Vila Central Hospital	Northern Provincial Hospital	Lenakel Hospital	Godden Memorial Hospital	Norsup Hospital
Method of patient record keeping	Paper/ Electronic	Paper	Paper/ Electronic	Paper	Paper
Are there personnel in charge of maintaining medical record	Yes	Yes	Yes	Yes	Yes
Are charts accessible across multiple visits for the same patient?	Yes	Yes	Yes	Yes	Yes
How often is data collected prospectively for patient outcomes e.g. SSI, DVT	1-25%	1-25%	0%	0%	0%
How often is POMR prospectively collected?	0%	100%	0%	0%	0%
How often are you required to report	Monthly	Monthly	Quarterly	Yearly	Yearly

HEALTH CARE COSTS

Hospital	Vila Central Hospital	Northern Provincial Hospital	Lenakel Hospital	Godden Memorial Hospital	Norsup Hospital
Health Insurance Coverage	1-25%	0%	0%	0%	0%
Annual Budget (USD)	\$ 1,118,442	\$ 2,429,235	\$ 761,224	\$ 100,000	\$ 800,000
SOA budget	1-25%	1-25%	1-25%	1-25%	unknown
Average OOP expenditure (\$)					
C-section	38.20	179.14	143.31	30.00	-
Open fracture repair	63.60	358.29	N/A	30.00	-
Laparotomy	38.20	179.14	103.9	50.00	-
CBC	2.80	8.95	3.58	3.00	-
X-ray	2.80	8.95	3.58	3.00	-
Surgery- associated Lodging	2.80	26.87	3.58	5.00	-
Patient/family transport	76.40	895.68	143.31	50.00	-
Surgery- associated medications	38.20	5.37	68.07	5.00	-

Out-of-Pocket Expediture (% of Current Health Expenditure)





WAY FORWARD

This situational analysis results provides essential Information that can be used to further inform NSOAP development plan for Vanuatu as a road map for a sustainable and equitable access to surgical care.

 Engaging regional partners and stakeholder involvement in identifying key focus areas to address (short term and long term goals)

 Needs ongoing MoH support in terms of administration and coordination of NSOAP development at all levels going forward.

ACKNOWLEDGEMENTS

- Vanuatu Ministry of Health
- Medical superintendants VCH, NPH, Lenakel, Norsup, Lolowai
- Program in Global Surgery and Social Change (PGSSC)
- WHO/WPRO



